
# Oakwood's Phonics and Spellings





### **Spelling Bank 3**

Name	Class	

Oakwood Primary School

\_

#### **Home Learning**

Children are taught all spelling patterns and strategies within their lessons at school. As well as bringing home their Spelling Bank for additional practice, in KS2 weekly assignments will also be shared on Spelling Shed. Pupils will also take part in a fun weekly Spelling Shed Hive game in school, in order to support retrieval and monitor their progress.

#### **Parental Support**

As part of their spelling lessons over the year, children will build up a repertoire of ways in which they can remember tricky spellings - including mnemonics, making connections, playing games and digging deeper into how fascinating words can be. This can be supported at home by practising little and often and making it fun. There are a few ideas to support your child's spelling at the back of the Spelling Bank.



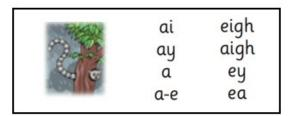
#### Grow the code grapheme mat Phase 2, 3 and 5

S s ss c se ce st sc	t tt	p pp	n nn kn gn	m mm mb	d dd	9 99	c k ck cc ch	r rr wr	h
b bb	f ff ph	l ll le al	j g dge ge	v vv ve	w wh	X	y	z zz s se ze	<b>å</b> qu
ch tch ture	sh ch ti ssi si ci	th	<b>O</b> ng	nk	a	e ea	i y	o a	u o-e ou

#### Grow the code grapheme mat Phase 2, 3 and 5

1			3	1	yoo	A	
ai	ee	igh	oa	<i>:00</i>		00	ar
ay	ea	ie	0	ue	ue	u*	a*
а	е	i	0-е	u-e	u	oul	al*
а-е	е-е	i-e	ou	ew	u-e		
eigh	ie	y	oe	ou	ew		
aigh	y		ow	ui			
ey	ey						
ea							
THE STATE OF THE S		3	黄茅来	i de la companya de l		zh	
or	ur	ow	oi	ear	air		
aw	er	ou	oy	ere	are	su	
au	ir			eer	ere	si	
aur	or				ear		
oor							
al							
а							
oar							
ore							

<sup>\*</sup>depending on regional accent



а-е	ay	ea	ai
made	play	break	rain
plane	always	great	plain
<u>un</u> safe (not)	Wednesday		

а-е	ay	ea	ai

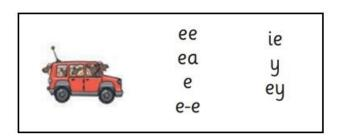





е	ie	ea	ai
question	friend	read	said
re <b>mem</b> ber (memory)	friendli <b>er</b> (more)	breath	
special		weather	
enough			

е	ie	ea	ai

Do you know any other words with 'mem' in them that have something to do with memory?							



ee	ea	е-е	ie	У
week	meat	these	believe	busy
seen	breathe	complete	piece	February

ee	ea	е-е	ie	У





е	i	У	0
pretty	minute	<b>bi</b> cycle (two)	women
England	different	pyramid	
decide	difficult	rhythm	

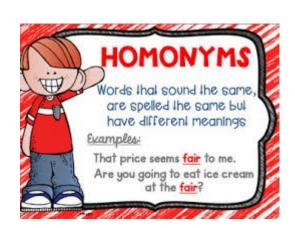
е	i	У	O

Do you know any other words with the prefix 'bi'?						
	:					



air	ear	ere	eir	ar
fair	bear	there	their	various
pair	wear	where		caring
despair				

air	ear	ere	eir	ar

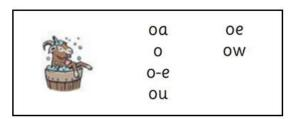




i-e	igh	i	is	eigh
arrive	night	library	island	height
describe	lightning	bicycle		
guide				
decide				

i-e	igh	i	is	eigh


Sometimes this <b>phoneme</b> can be represented by the
grapheme y. Can you find any examples? What do
you notice about where the grapheme ${m y}$ is mainly



о-е	oa	ow	ough	aoh
nose	boat	<b>un</b> known (not)	though	pharaoh
suppose	road	grown	although	
	groan			

о-е	oa	ow	ough	aoh

Do you know any other words beginning with the prefix 'un'?




er	ear	ir	or
remember	heard	girl	work
exercise	early	first	world
answer	learn		

er	ear	ir	or

# because Big Elephants Can Always Understand Small Elephants

Think of a **mnemonic** to help you remember the word you find the trickiest.



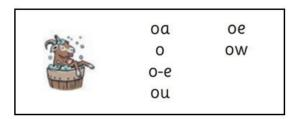
er	our	ur	re	a
father	favourite	Thursday	metre	separate
weather	neighbour	surprise	centre	
	journey			

er	our	ur	re	а



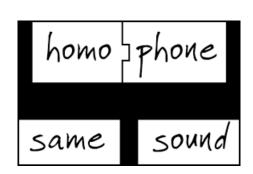
Think of a **mnemonic** to help you remember the word you find the trickiest.

	· · · · · · · · · · · · · · · · · · ·			



о-е	oa	ow	ough	aoh
nose	boat	unknown	though	Pharoah
suppose	road	grown	although	
	groan			

о-е	oa	ow	ough	aoh





Let's REVISIT som	ne TRICKY words.



Let's REVISIT som	ne TRICKY words.



Let's REVISIT some TRICKY words.		



Let's REVISIT son	ne TRICKY words.



el	al	le	i
tunnel	metal	table	pencil
travel	material	little	fossil
		muscle	
		vegetable	

el	al	le	il



Think of a **mnemonic** to help you remember the word you find the trickiest.

\_\_\_\_\_\_



#### or

ough	augh	oor	ore	our
bought	caught	poor	explore	your
thought	naughty		ignore	
brought			therefore	

### Do you know any other spellings with these **phoneme/grapheme** representations?

ough	augh	oor	ore	our




Think of a **mnemonic** to help you remember the word you find the trickiest.



ear	ere	eer	er	eir
hear	here	volunteer	superior – (above)	weird
appear	persevere	mountaineer		
disappear		cheer		

Do you know any other words with the <b>prefix</b> '	'super'



ir	er	ur	ear
circle	quarter	purpose	earth
bird	perhaps	century	
shirt	answer		
	certainly		

ir	er	ur	ear

Use one of the suggested strategies at the back of the Spelling Bank to help you learn one of your spellings.


Spelling Study Strategies		
bottle	·	
3. rainbow Vowels and consone different colours.	ats .	 
4. Shair writing  5. Wrong hand  bottle  bottle  7. Brune lime!  pen - ten		
6. Alphabetral book - Cook map - hop tea - pea tea - pea dictionary week. Use your dictionary to time out the meaning of each spelling.		
hat 8. <u>Dictionary work</u> We your dickness to find out the meaning of each spelling.	)	

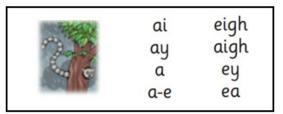


е	j	У	0
decide	medicine	Egypt	women
	continue	pyramid	
	particular	myth	
	increase	mystery	

е	i	У	0

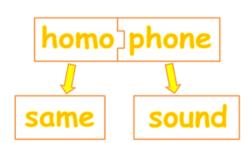
Use one of the suggested strategies at the back of the Spelling Bank to help you learn one of your spellings.





ai	ei	ey	eigh	aigh
afraid	reign	they	eight	straight
wait	vein	obey	eighth	
			weight	

ai	ei	ey	eigh





f	ff	ph	gh
favourite	different	photograph	enough
February	difficult	<b>auto</b> graph – (self)	tough
famous			
fruit			

f	ff	ph	gh

Use one of the suggested strategies at the back of the spelling Bank to help you learn one of your spellings.


Difficulty	
Mrs Mrs Mrs Mrs Mrs Mrs D I FFI C U LTY	



g	g	gue
regular	pentagon	league
group	hexagon	tongue
guard	greatest- (most)	colleague
guide		

g	gue

Use one of the suggested strategies at the back of the spelling Bank to help you learn one of your spellings.





S	С	SS	se
potatoes	accident	possible	promise
position	century	possess	purpose
strange			
history			

S	С	SS	se

Use one of the suggested strategies at the back of the Spelling Bank to help you learn one of your spellings.

1	TOP L	O Mes for	<u> </u>	
Last up to the left and loss the word in a bright	Sa	ellers	Look of the word, thinking about the shape. Cline year ayes and has the shape outline.	
Parcel 1	L.	@CultyEducation	shape outline.	
	47	(6)	Hippopotownus	
2	Edwardly any hidden little words within langer words.	Take a picture' of a word in your asked.  Dangerous  Visualize it withten in	60	
Imagine your favourite person haiding the word up far you.	believe	terror or a black	7 8	
		- vo.	Create a spelling picture using your difficult words.	
Courageous	R	97	Lumine	
Courageous		Think of your ferourite place.	100	
	Identify the tricky bill in your word, white it in a different caleur.	Picture the word written there.	White your tricky spellings on a floot-it note, Shick it on your deak of somewhere you peek regularly.	
Make your word from rainteen laters.	knee	A. M	you pess regularly.	
Make your word from rainbow latters.			coloralty	
Splendon	r		dangerous	
	-	w.ndyelicofen.co.ek		



1	l	II	II
build	length	marvellous	occasionally
calendar	knowledge	especially	excellent
	aloud	allowed	

- 1	1	II	II

Use one of the suggested strategies at the back of the Spelling Bank to help you learn one of your spellings.




#### Spelling word list for Year 3 and Year 4

100 words that children in England are expected to be able to spell by the end of Year 4 (age 9). How many can you spell?

and double that	diaaanaaa	intovect	
accident(ally)	disappear	interest	pressure
actual(ly)	early	island	probably
address	earth	knowledge	promise
answer	eight/eighth	learn	purpose
appear	enough	length	quarter
arrive	exercise	library	question
believe	experience	material	recent
bicycle	experiment	medicine	regular
breath	extreme	mention	reign
breathe	famous	minute	remember
build	favourite	natural	sentence
busy/business	February	naughty	separate
calendar	forward(s)	notice	special
caught	fruit	occasion(ally)	straight
centre	grammar	often	strange
century	group	opposite	strength
certain	guard	ordinary	suppose
circle	guide	particular	surprise
complete	heard	peculiar	therefore
consider	heart	perhaps	though/although
continue	height	popular	thought
decide	history	position	through
describe	imagine	possess(ion)	various
different	increase	possible	weight
difficult	important	potatoes	woman/women

#### Why not practise your spellings like this:-

#### 1. Circle the Right One

Get someone to write out your spellings for you but include wrong spellings. Can you circle the right spellings and explain how you know?

#### 2. Naughty Letters

Spot the 'naughty' letter in a word-the letter that is unexpected or which you often miss out or get wrong. Write out the letter larger or in a different colour to help you remember it.

#### 3. Pyramid Words

Write the word a letter at a time in a pyramid. This means you will be repeat practising the spelling building up a letter at a time.



#### 4. Spot a word in a word.

E.g. There's a rat in sep-a-rat-e!

#### 5. Say the word aloud to a rhythm.

For example M-I-S-S-I-S-S-I-P-P-I

You can sing, rap, clap the letters to a rhythm to help memorise it. Change you voice-whisper it, sing it, shout it like a giant, whisper it like a spy etc.

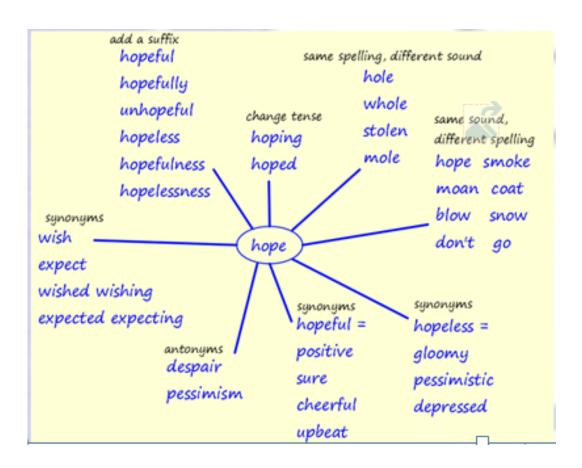
#### 6. Mnemonics

Choose a tricky word with an unusual spelling e.g. ough Make up a word for each letter e.g. Open Up Granny's Handbag or Oh U Grass Hopper. Make sure your Mnemonic is easy to remember.

#### 7. Repeat Copying

Write out the word several times in different sizes and different colours. Then look, cover, write and check.

#### 8. Make a word map.



These are just a few ideas. Why not ask your class teacher for their top tips and do a safe internet search for more ideas.

#### **HAPPY LEARNING!**

